

Specifications

AC-DC Din Rail Mounted Power Supply TIS-240 Series, 240W(THREE PHASE)

PAIRUI ELECTRONICS

No. 545 Museum Road Yangzhou, Jiangsu China 225009 Tel: 86 (514) 8279 1592 Fax: 86 (514) 8769 3159 2020

AC-DC Din Rail Mountable Power Supply TIS-240 SERIES, THREE PHASE INPUT

Features

- Three-Phase 340 ~ 550VAC wide range input (Dual phase operation possible)
- 63mm slim width
- Built-in passive PFC function compliance to EN61000-3-2
- High efficiency 92% and low power dissipation
- Protections: Short circuit / Overload / Over voltage / Over temperature
- Cooling by free air convectio
- Full power between -30~+60°C
- Built-in constant current limiting circuit
- Can be installed on DIN rail TS-35/7.5 or 15
- UL61010(industrial control equipment)approved
- EN61000-6-2(EN50082-2) industrial immunity level
- DC OK relay contact
- 3 years warranty

Applications

- Process Control
- Factory Automation



- Traffic & Transportation System
- Other Industrial Applications



Electrical

Part Number	Nominal Input Voltage	Output Voltage	Output Current	Ripple (Typ.)	Efficiency	Certificate
TIS240-24	340-550VAC	24V	10A	100mVp-p	92%	CE, FCC, CB, UL, CUL
TIS240-48	340-550VAC	48V	5A	120mVp-p	92%	CE, FCC, CB, UL, CUL

NOTE:

1. The ripple values are measured at 20MHz of bandwidth by using a 12'' twisted pair-wire terminated with 0.1uF & 47uF parallel capacitor under ambient temperature 25° C at rated input voltage and rated load;

2. The efficiency values are measured under ambient temperature 25° C at rated input voltage and rated load.

<u>INPUT</u>

PARAMETER	CONDITIONS	MIN	ТҮР	MAX	UNITS
Input voltage		340		550	Vac
Input frequency		47		63	Hz
Power factor	Full load, Vin=400Vac Full load, Vin=500Vac		0.53 0.52		A A
Efficiency	Full load		92		%
Input current	Full load, Vin=400Vac Full load, Vin=500Vac		0.69 0.6		A A
Inrush current	Cold start		50		А
Leakage current	Vin=530Vac			2	mA



<u>OUTPUT</u>

PARAMETER	CONDITIONS	MIN TYP MAX	UNITS
Output voltage accuracy		±1	%
Line regulation	Vin from 100Vac to 240Vac	±0.5	%
Load regulation	Vout from min. to max.	±1	%
Setup time	Full load, Vin=400Vac Full load, Vin=500Vac	2000 1500	ms ms
Rise time	Full load, Vin=400Vac Full load, Vin=500Vac	60 60	ms ms
Hold up time	Full load, Vin=400Vac Full load, Vin=500Vac	20 40	ms ms

Protection

Over temperature	Shut down o/p voltage, recovers automatically after temperature goes down
	105 ~ 130% rated output power
Over load	Protection type : Constant current limiting, unit will hiccup after 3 sec.
	TIS240-24: 30~36V TIS240-48: 56~65V
Over voltage	Protection type : Hiccup mode, recovers automatically after fault condition is removed.

Function

DC OK REALYCONTACT RATINGS (max.) 60VDC/0.3A, 30VDC/1A, 30VAC/0.5A resistive loadtemperature goes down
--



Environment

		1			
PARAMETER	CONDITIONS	MIN	ΤΥΡ	MAX	UNITS
Ambient operating temperature	Startup at rated voltage	-30		+70	°C
Operating relative humidity	Non condensing	20		95	%
Storage temperature	Humidity 10 ~ 95% RH	-40		+85	°C
TEMP. COEFFICIENT	±0.05%/C (0 ~ 60C)	•			
VIBRATION	Component:10 ~ 500Hz, 2G 10min./1cy axes; Mounting: Compliance to IEC6006	,	min.ea	ch along	g X, Y, Z
OPERATING ALTITUDE	5000 meters				
OVER VOLTAGE CATEGORY	IH;According to EN61558, EN50178, EN60664-1, EN62477-1, EN6020 1; altitude up to 2000 meters		N60204-		

Safety/EMC

Safety standards	UL61010-1, UL61010-2-201, EN61558-1, EN61558-2-16, EACTPTC 004approved
Withstand voltage	I/P-O/P:4.87KVAC I/P-FG:2.4KVAC O/P-FG:0.5KVAC O/P-DC OK:0.5KVAC
Isolationn resistance	I/P-O/P, I/P-FG, O/P-FG:>100M Ohms / 500VDC / 25C/ 70% RH
EMC emission	Conducted:EN55032(CISPR32)/EN61204-3,Class B Radiated:EN55032(CISPR32)/EN61204-3,Class B Harmonic Current:EN61000-3-2,Class A Voltage Flicker:EN61000-3-3
EMC immunity	ESD:EN61000-4-2,Level 4, 15KV air ; Level 4, 8KV contact Radiated Field:EN61000-4-3,Level 3 EFT/ Burst:EN61000-4-4,Level 3 Surge:EN61000-4-5,Level 4, 2KV / Line-Line, Level 4, 4KV/ Line-Earth Conducted:EN61000-4-6,Level 3 Magnetic Field:EN61000-4-8,Level 4 Voltage Dips and Interruptions:EN61000-4-11,>95% dip 0.5 periods, 30% dip 25 periods _{>} 95% interruptions 250 periods

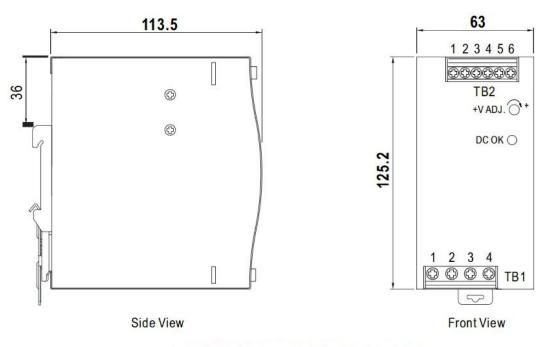


Others

MTBF	515.4K hrs min. Telcordia SR-332(Bellcore); 215.6K hrs min.MIL-HDBK-217F (25C)
Dimension	22.5 x 95.0 x 108.0mm (0.89 x 3.74 x 4.25inch)
Weight	200g
Packing	32pcs/8.5kg/0.7cuft/carton Carton size 620 x 260 x 175mm(LxWxH)

NOTE: Unless otherwise specified, all the above parameters are measured at ambient temperature of 25° and Vin=100Vac to 240Vac.

<u>Mechanical</u>



Terminal Pin No. Assignment (TB1)

Pin No.	Assignment
1	AC/L1
2	AC/L2 or DC -
3	AC/L3 or DC +
4	FG 🖶

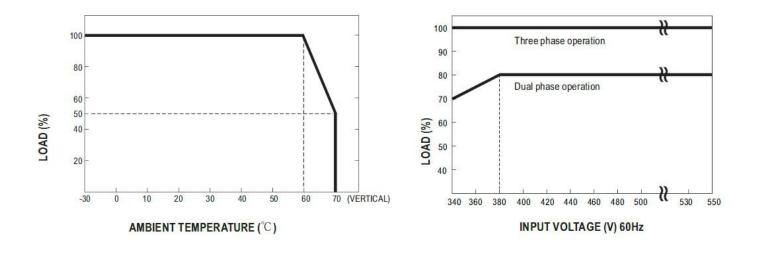
Unit: mm Tolerance: ±1.0

Terminal Pin No. Assignment (TB2)

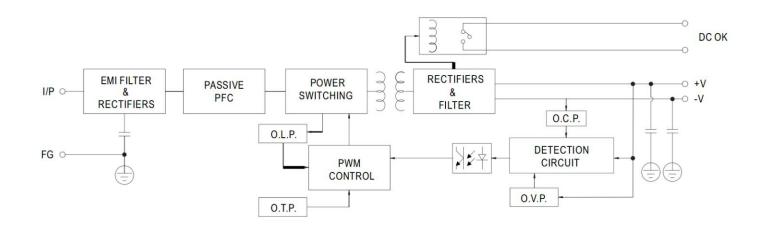
Pin No.	Assignment
1,2	DC OUTPUT +V
3,4	DC OUTPUT-V
<mark>5,6</mark>	DC OK Relay Contact



Electrical Curve



Block Diagram

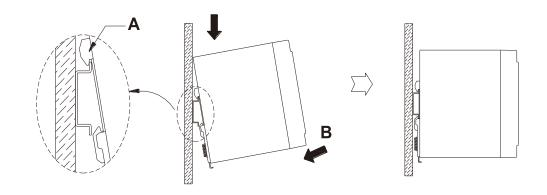




1. Mounting Method

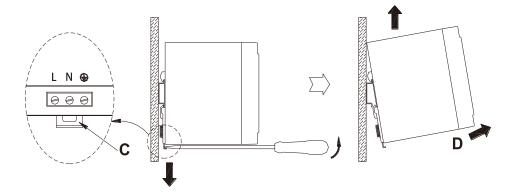
(1) How to fix

Firstly hang A part on the top of Rail as shown in below, then push the power supply into B direction to fix it.



(2) How to remove

Remove the power supply to D direction, pulling C part by using tools, such as a screwdriver, to downward direction.

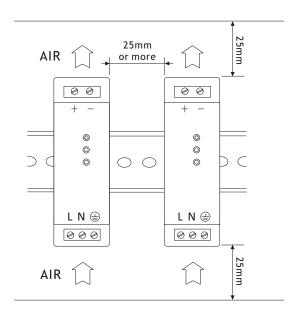




2. Mounting Method

(3) Mounting Spacing

Mounting method should be considered with airflow. Leave enough space between the units when several units are mounted together. Forced air cooling makes protection against heat better.





3. Cautions

(1) Please confirm if the capacity of the product is suitable for your intended application before putting it in use;

(2) Only the rated input voltage specified on the product should be used;

(3) Only the wires with rated capacity should be connected to this product, as allowable voltage and current is varied according to each type of wire;

(4) Ground terminal of the power supply must be grounded before use to prevent electric shock or electromaganetic interference;

(5) Be cautions to keep the product clean as foreign matter near the input & output terminal or inside if the product could cause series damages;

(6) If a fuse installed in the product blows off, the product should experience damages not only to the fuse but also to other parts as well. Therefore, the product is to be required for maintenance work from customer service department as well as replacement of the fuse;

(7) Due to constant leakage current flows within the product, extra caution should be made if multiple number of products are used connecting to each other as total leakage current c-ould be amounted beyond the capacity;

(8) Be sure to avoid any physical contact with the product since some of the parts inside of the product are being functioned at high voltage, which could cause serious electric shock;

(9) For the purpose of safety as well as reliability of the product, please avoid using the product at the following sites:

- A place near water or fire
- A place with high room temperature and poor ventilation
- A place with a presence of foreign subject or dust
- A place near volatile or flammable compounds
- A place with high humidity
- A place vulnerable for vibration or shock

(10) Do not inspect or repair the product while the power is applied;

(11) Unauthorized modification should be avoided in order to prevent series injury or physical loss due to any malfunction;

(12) In case of power outage while in operation, be sure to turn off the power supply.



4. Warranty

(1) Repair service will be provided for free upon any mechanical, technical or functional defects during the guaranteed warranty, however, any defects or malfunction due to international infliction or negligence by customers will be repaired at the customer's expense;

(2) Guaranteed warranty of the product runs for 3 years, while appearance and specification of the product is subject for change without any prior notification for the purpose of quality improvement of the product.

